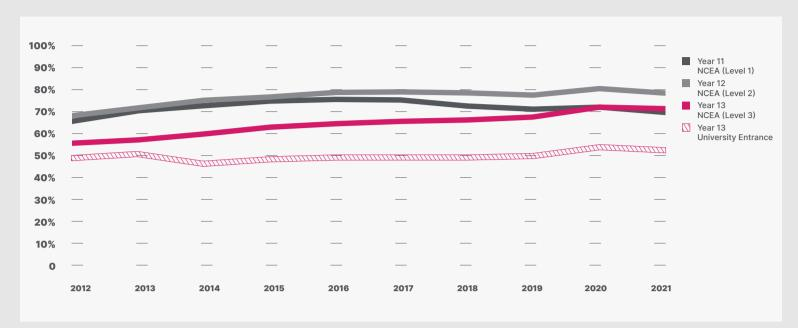
BY THE Attainment

QUALIFY FOR THE FUTURE WORLD KIA NOHO TAKATŪ KI TŌ ĀMUA AO!

FOR NEW ZEALAND NATIONAL CERTIFICATE OF EDUCATIONAL ACHIEVEMENT (NCEA) AND UNIVERSITY ENTRANCE

Overall NCEA and University Entrance attainment



This shows a 10-year view of overall NCEA and University Entrance (UE) attainment – Year 11 Level 1, Year 12 Level 2, Year 13 Level 3 and Year 13 UE.

In 2020 and 2021, teaching, learning and assessment were disrupted by the COVID-19 pandemic. In 2020, there were four weeks of school closure over the March/April period, and further restrictions of two weeks in August in the Auckland region. In 2021, in-school attendance was again disrupted due to Alert Level changes, particularly in the Auckland, Northland and Waikato regions. To recognise the disruptions, changes were made to the NCEA and University Entrance award criteria in 2020 and again in 2021. Caution should be exercised when comparing 2020 and 2021 attainment data with previous years.

New UE requirements came into effect in 2014 and accounts for the 2014 dip in UE attainment.

The measure of attainment used is enrolmentbased. The reporting population includes all domestic students in Year 11 to 13 aged less than 19 years in the reporting year and who were enrolled at a secondary school for one day or more.

2021 overall national

Percentage point change since 2020

Year 11 NCEA Level 1

Year 12 NCEA Level 2

Percentage point change since 2020

Percentage point change since 2020

Year 13 NCEA Level 3

Year 13 University Entrance

Percentage point change since 2020

Attainment rates by ethnicity

Year 11 NCEA Level 1

EUROPEAN MAORI

PACIFIC

ASIAN

Year 12 NCEA Level 2

EUROPEAN MAORI PACIFIC ASIAN

Level 2

100%

▼ -0.8%

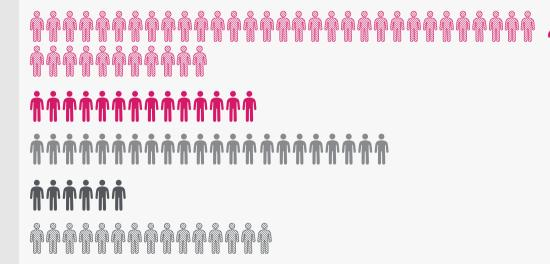
Year 13 NCEA Level 3

EUROPEAN PACIFIC ASIAN

Year 13 University Entrance

EUROPEAN ASIAN PACIFIC

Tracked 2019 Year 11 cohort



40.4% University Entrance and NCEA Level 3 **24,261** students

NCEA Level 3 8,653 students

22.8% NCEA Level 2 **13.661** students

6.6% NCEA Level 1 3.967 students

No NCEA qualification 9,458 students

Percentage

since 2017

This shows the highest NCEA attainment (including UE) at the end of 2021, for the 60,000 students who were in Year 11 in 2019. Students who have left New Zealand secondary schooling during the 2019-2021 period and those who take more than 3 years to complete a qualification are included. Students who participate in and complete other non-NZQF assessments such as Accelerated Christian Education (ACE), International Baccalaureate (IB) or Cambridge Assessment International Education (CAIE) are included, but only their NCEA qualifications are included

Approximately 1,400 students leave school with a non-NZQF qualification, according to the Ministry of Education (based on 2020 figures).

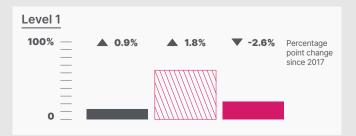
Unit standards

Internally assessed

Externally assessed

achievement standards

Results by assessment standard type



Three categories of assessment standards can contribute towards the achievement of NCEA qualifications: externally assessed achievement standards, internally assessed achievement standards, and unit standards. This shows the proportion of results reported to NZQA by assessment standard type for levels 1, 2, and 3. The percentage point change over the last five years (since 2017) is also shown.

▼ -1.2%

2.0%

