Student 5: Low Achieved

Intended for teacher use only



Music page

Frames: This page's frames are made up of the normal main page that is on every page so far. Below the navigation bar there are a total of 4 more long frames that are down the middle of the page and are used to display Kid Rock's music.

Buttons: This page has buttons on the navigation bar like all other pages that are used to navigate to other pages on the website.

Hyperlinks: The only hyperlinks on this page are the popdown links on the nav bar that take you to other pages on the website.







the album photos on this page are links to info pages about the album. At the bottom of the page there is also some hotspots that are links to the Youtube, Facebook and other pages.

Interactive features: Again on this page there is a limited amount of features, they are the login and the email options. The info that can be accessed on this page is a lot, because of the links to info on each album users can not only look at

all the song and there run times but can get a full list the lyrics of any song they want

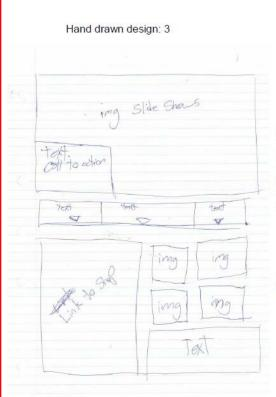
the main title being a link back to the

page, along with that all of




A: Colours are brighter but pictures may need better framing. May be to use some of the bright colours, not all together

Student C: Colours are unique, but overwhelming. Need to tone it down. The teachers picture needs to be straight in out.



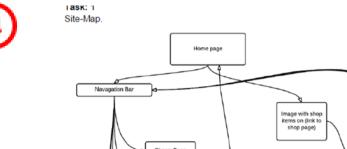
The slideshows is nice and big with the title text overlapping it. Once again no navigation, the text underneath the title is in a nice place. The images are nicely displayed on the side with text underneath it to complement it, and the link to shop draws in attention.

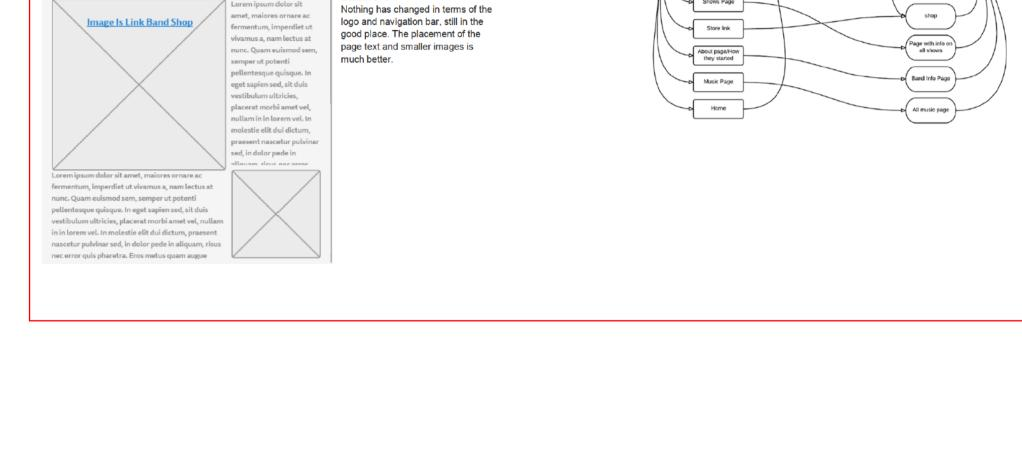
Student C: the layout looks great, best out of them all but you should add in a navigation bar for this.

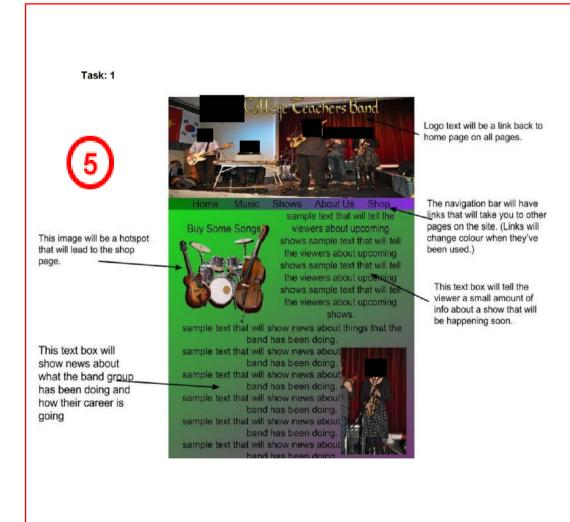


navigation-bar so that it's a lot more noticeable and you can see the links. I used the same layout for the bottom of the page because I think that i can't improve it that much and I think that it looks nice and catches the viewer's eyes making then look at the shop and the text at the bottom of the design.

Student A:







Task 2: Stakeholder Feedback:

Student A: The green/purple design really stands out from the School College website, giving the band their own sense of uniqueness. The design is simple and not much extra functions, it does what it needs to do, promote the band. The logo text seems a bit rich, like a high quality, fancy band. The image to text ratio is good and laid out nicely.

Evaluate your design. Stakeholder requirements: What are the requirements of each group of stakeholders for the web-site.	Suitable layout Appropriate interactive elements (e.g. hyperlinks, buttons, hotspots) Suitable Font Appropriate Images Colours suitable to the purpose of the site (to promote the band) The page needs to "sell" the band must be memorable and appropriate	
Function: What is its purpose? What does it have to do?	to promote the band's website on the internet	I think that the final design of the site does well to promote the band but could be improved.
Manufacture: What machines and software must be used to design a webpage? What drawings/communication will be needed during the process of this	wire-frames of multiple designs. Photoshop to be used with making full colour and detailed	The tools that I used in the project Were all used well and to the best of my potential.